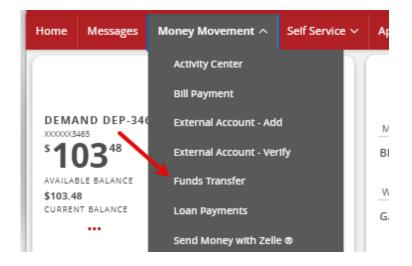
## **Funds Transfers**

## Fidelity Oklahoma Fidelity

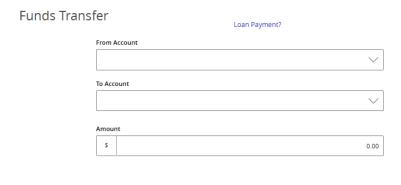
 Select the Money Movement menu and then Funds Transfer.

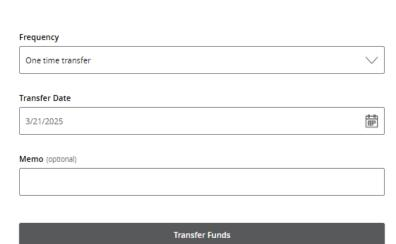


- 2. Select a From Account.
- 3. Select a To Account.
- 4. Enter a dollar Amount.

NOTE: To setup a recurring transfer, follow the steps in the Recurring Transfers section beginning on the next page.

- 5. Select a Transfer Date for the transaction.
- 6. Click Transfer Funds to complete the transaction

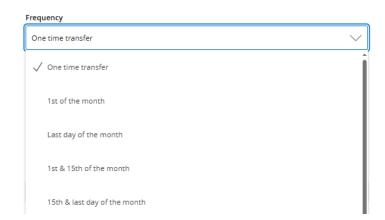




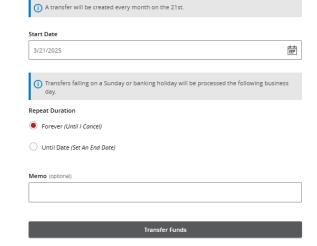
For further assistance, please call customer service: Fidelity Bank – 800.658.1637 Oklahoma Fidelity Bank – 800.757.0464

## **Recurring Transfers**

1. Select the desired Frequency from the dropdown menu.



- 2. Select the desired Repeat Duration.
  - a. Forever (Until I Cancel)



Frequency

Monthly

- b. Until Date (Set an End Date)
- c. Click Transfer Funds to complete the transaction



For further assistance, please call customer service: Fidelity Bank – 800.658.1637 Oklahoma Fidelity Bank – 800.757.0464